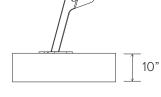
Submittal Sheet



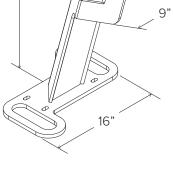
MATERIALS	5/0 Steel plate
FINISHES	 Powder Coat Our powder coat finish assures a high level of adhesion and durability by following these steps: 1. Sandblast 2. Epoxy primer electrostatically applied 3. Final thick TGIC polyester powder coat.
MOUNT OPTIONS	Surface Each Cycle Dock [™] has a 5/8" steel base plate with four anchor holes for 3/8" anchors. Tamper-resistant fasteners available upon request.

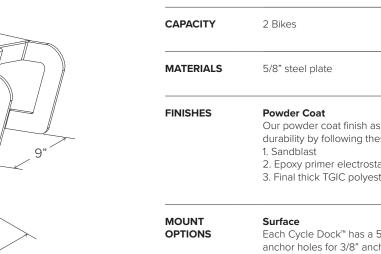
SURFACE MOUNT



(or standard 4" sidewalk slab)

- 48"-18"







31.5"